

ORIGINAL ARTICLE

Toward sustainable harvest strategies for marine fisheries that include recreational fishing

Ashley M. Fowler¹ INATALIE A. Dowling² IFeremy M. Lyle³ ISSUE | Josep Alós⁴ IFERE | Leif E. Anderson⁵ | Steven J. Cooke⁶ | Andy J. Danylchuk⁷ IFERE | Keno Ferter⁸ IFERE | Heath Folpp⁹ | Clifford Hutt¹⁰ | Kieran Hyder^{11,12} | Daniel K. Lew¹³ IFERE | Michael B. Lowry¹⁴ | Tim P. Lynch² | Nicholas Meadows¹ IFERE | Estanis Mugerza¹⁵ | Kjell Nedreaas⁸ IESEE | Domingos Garrone-Neto¹⁶ | Faith A. Ochwada-Doyle¹ IFERE | Warren Potts^{17,18} IFERE | David Records¹⁹ ISSUE | Scott Steinback²⁰ | Harry V. Strehlow²¹ IFERE | Sean R. Tracey³ | Michael D. Travis¹⁹ | Jun-ichi Tsuboi²² | Jon Helge Vølstad⁸ | Rowan C. Chick¹⁴

¹New South Wales Department of Primary Industries, Sydney Institute of Marine Science, Mosman, New South Wales, Australia

²The Commonwealth Scientific and Industrial Research Organisation (CSIRO) Oceans and Atmosphere, Hobart, Tasmania, Australia

³Institute for Marine and Antarctic Studies, University of Tasmania, Hobart, Tasmania, Australia

⁴Instituto Mediterráneo de Estudios Avanzados, IMEDEA (CSIC-UIB), Spain

Revised: 4 July 2023

⁵National Oceanic and Atmospheric Administration (NOAA), Northwest Fisheries Science Center, Seattle, Washington, USA

⁶Department of Biology and Institute of Environmental and Interdisciplinary Science, Carleton University, Ottawa, Ontario, Canada

⁷Department of Environmental Conservation, University of Massachusetts Amherst, Amherst, Massachusetts, USA

⁸Institute of Marine Research, Bergen, Norway

⁹New South Wales Department of Primary Industries, Coffs Harbour, New South Wales, Australia

¹⁰National Oceanic and Atmospheric Administration (NOAA), NOAA Fisheries Office of Sustainable Fisheries, Silver Spring, Maryland, USA

¹¹Centre for Environment, Fisheries and Aquaculture Science (Cefas), Lowestoft, UK

¹²School of Environmental Sciences, University of East Anglia, Norwich, UK

¹³National Oceanic and Atmospheric Administration (NOAA), Alaska Fisheries Science Center, Seattle, Washington, USA

¹⁴Port Stephens Fisheries Institute, New South Wales Department of Primary Industries, Taylors Beach, New South Wales, Australia

¹⁵AZTI, Sustainable Fisheries Management, Basque Research and Technology Alliance (BRTA), Sukarrieta, Spain

¹⁶UNESP – Universidade Estadual Paulista, Faculdade de Ciências Agrárias do Vale do Ribeira, Laboratório de Ictiologia e Conservação de Peixes Neotropicais, Registro, Brazil

¹⁷Department of Ichthyology and Fisheries Science, Rhodes University, Makhanda, South Africa

¹⁸South African Institute for Aquatic Biodiversity (SAIAB), Makhanda, South Africa

¹⁹National Oceanic and Atmospheric Administration (NOAA), Southeast Regional Office, St. Petersburg, Florida, USA

²⁰National Oceanic and Atmospheric Administration (NOAA), Northeast Fisheries Science Center, Woods Hole, Massachusetts, USA

²¹Thünen Institute of Baltic Sea Fisheries, Rostock, Germany

²²Research Center for Freshwater Fisheries, Japan Fisheries Research and Education Agency, Nikko, Japan

Correspondence

Ashley M.Fowler, New South Wales Department of Primary Industries, Sydney Institute of Marine Science, 19 Chowder Bay Road, Mosman, NSW 2088, Australia. Email: ashley.fowler@dpi.nsw.gov.au

Abstract

Recreational fishing (RF) is a large yet undervalued component of fisheries globally. While progress has been made in monitoring, assessing, and managing the sector in isolation, integration of RF into the management of multi-sector fisheries has been -Funding information

Federal Ministry of Education and Research, Germany, Grant/Award Number: 01LC1826B; Fisheries Research and Development Corporation, Grant/ Award Number: FRDC 2019-021; New South Wales Recreational Fishing Saltwater Trust, Grant/Award Number: RFSWT DPIS050; United Kingdom Research and Innovation (UKRI) Global Challenges Research Fund (GCRF), Grant/ Award Number: NE/S008950/1

WILE FY-FISH and FISHERIES

limited, particularly relative to the commercial sector. This marginalises recreational fishers and reduces the likelihood of achieving the sector's objectives and, more broadly, achieving fisheries sustainability. We examined the nature and extent of RF inclusion in harvest strategies (HSs) for marine fisheries across 15 regions in 11 nations to define the gap in inclusion that has developed between sectors. We focused on high-income nations with a high level of RF governance and used a questionnaire to elicit expert knowledge on HSs due to the paucity of published documents. In total, 339 HSs were considered. We found that RF inclusion in HSs was more similar to the small-scale sector (i.e., artisanal, cultural, or subsistence) than the commercial sector. with explicit operational objectives, data collection, performance indicators, reference points, and management controls lacking in many regions. Where specified, RF objectives focused on sustainability, economic value and catch allocation rather than directly relating to the recreational fishing experience. Conflicts with other sectors included competition with the commercial sector for limited resources, highlighting the importance of equitable resource allocation policies alongside HSs. We propose that RF be explicitly incorporated into HSs to ensure fisheries are ecologically, economically, and socially sustainable, and we recommend that fisheries organisations urgently review HSs for marine fisheries with a recreational component to close the harvest strategy gap among sectors.

KEYWORDS

fisheries management, fishing objectives, harvest strategy components, multi-sector fisheries, recreational experience, sectoral equitability

1 | INTRODUCTION

Recreational fishing (RF) is an important component of fisheries globally, particularly in high-income nations. While participation varies considerably among regions, approximately 10% of the developed world fishes recreationally (Arlinghaus et al., 2015, 2019). Retained catch by recreational fishers has been estimated at 17 billion fish per year, or 12% of total global fisheries harvest by weight (Cooke & Cowx, 2004). For numerous stocks, recreational harvest represents a significant proportion of the total catch (Brown, 2016; Coleman et al., 2004; Cooke & Cowx, 2006; Hyder et al., 2018; Ihde et al., 2011; Lewin et al., 2006, 2019; Radford et al., 2018), highlighting the need to account for RF with respect to resource sustainability (Ihde et al., 2011; McPhee et al., 2002; Post et al., 2002; Radford et al., 2018). The socio-economic scale of RF is also substantial; ~190 billion USD is spent on RF per year (World Bank, 2012) with approximately 1 million jobs attributable to the activity worldwide (Arlinghaus et al., 2002; Cisneros-Montemayor & Sumaila, 2010; Hyder et al., 2018; Steinback et al., 2004).

Despite the significance of RF, governance of the activity is often limited relative to commercial fishing, especially in the marine realm. Many nations do not include RF in their fisheries policies or governance structures (Bower et al., 2020), and when the activity is included, management approaches are often unsuitable or poorly implemented (Arlinghaus et al., 2019; Potts et al., 2020), although

1	INTRODUCTION	2		
2	METHODS	4		
3	RESULTS	5		
3.1	RF in marine multi-sector fisheries	5		
3.2	HS elements specified for each fishing sector	6		
3.3	Types of objectives specified for the RF sector in HSs	7		
3.4	Conflicts specified in HSs	7		
4	DISCUSSION	8		
ACKNO	13			
DATA A	13			
CONFLICT OF INTEREST STATEMENT 13				
REFERENCES				

the extent of this varies greatly among nations and regions. In a recent survey of fisheries experts from 28 nations, less than a quarter of respondents thought that RF was managed effectively, with most noting that management of industrial and small-scale fisheries was superior (Potts et al., 2020). In addition to increasing the risk of overfishing, the omission of RF from management processes decreases the likelihood of achieving desirable fishery performance for recreational fishers while generating inequality and conflict among sectors. The need to develop management frameworks that integrate RF with other sectors has been repeatedly identified as important (Arlinghaus et al., 2019; Fowler et al., 2022; Holder et al., 2020; Hyder et al., 2014, 2020), but implementation has generally been slow.

Harvest strategies (HS) offer a means to integrate RF into the monitoring, assessment and management of fisheries that also include a commercial or small-scale sector (hereafter termed 'multisector fisheries'). Sometimes referred to as management strategies (Butterworth & Punt, 1999; Dichmont et al., 2020), HSs are increasingly being used to manage fisheries as they are an improvement on previous approaches that were associated with fishery collapses (Dowling et al., 2020; Sainsbury et al., 2000). HSs are a formal framework that specifies fishery objectives and how they are to be achieved via pre-determined monitoring, assessment and management rules that control fishing mortality by adjusting harvest, along with metrics that must be met for success (Sloan et al., 2014). Performance indicators, either empirical or arising from a modelbased assessment, are compared to reference points that identify both a desirable fishery state (target reference point) and an unacceptable fishery state (limit reference point). Trigger reference points may also be used between the target and limit reference points to facilitate early intervention before the limit is reached (Table 1). By having pre-specified management controls that are explicitly linked to performance measures (the value of indicators relative to reference points) and drive a fishery towards its target, HSs are more likely to achieve desirable outcomes compared to previous management approaches (Dowling et al., 2015a; Froese et al., 2011). For example, modelling of biomass for North Sea herring (Clupea

FISH and FISHERIES

harengus, Clupeidae) and blue whiting (*Micromesistius poutassou*, Gadidae) during a historical period indicated that application of a basic management control linking harvest levels to maximum sustainable yield (MSY) would have maintained stock biomass considerably closer to target than the actual stock at the time and may have prevented the collapse of the North Sea herring stock during the 1970s (Froese et al., 2011).

To deliver effective outcomes across all fishery sectors, HSs must acknowledge and serve the objectives of all sectors that utilise the resource (Dichmont et al., 2020; Dowling et al., 2020; Pascoe et al., 2019). Involving all sectors in HS development is also important for identifying mutually acceptable HS components, including reference points, monitoring methods, and management actions, and for identifying and addressing potential conflicts to the extent possible within the scope of a HS (Hilborn, 2007). Given some inherent differences between sectors, the exclusion of one from HS development may result in reduced fishery performance for that group - in the worst-case scenario, systematically disadvantaging them and limiting information that can provide for the sustainable management of the resource. HSs have commonly been applied to fisheries with a large commercial sector that provides sufficient data to support model-based stock assessment (Dowling et al., 2015a). However, monitoring and assessment can also be achieved using empirical performance indicators such as catch-per-unit-effort (CPUE) (Dowling et al., 2015b), which are in many cases more readily available from RF data sources (Fowler et al., 2022). Multiple indicators, potentially from different sectors, can also be combined to jointly monitor fishery performance and inform management actions within a HS (Harford et al., 2021).

HSs also provide a partial means of managing the 'human dimension' of RF. Many objectives (or motivations) of recreational

TABLE 1 Elements of a harvest strategy considered in the questionnaire, including fishing objectives and quantities enabling their achievement.

HS component	Description			
Conceptual objective	A high-level objective that guides fisheries management in a manner consistent with overarching legislatic Conceptual objectives sit above operational objectives and are typically too broad to define specific measures of fishery performance			
Operational objective	A precise objective that has a direct and practical interpretation in the context of a fishery and against which performance can be measured. These are typically specified for individual stocks and should link to performance indicators, reference points, and management controls			
Performance indicator (PI)	A quantity that can be measured and used to track changes in the fishery with respect to achieving an operational objective			
Limit reference point (LRP)	The value of a performance indicator below which fishery performance is no longer considered acceptable			
Target reference point (TRP)	The value of a performance indicator that represents a desired level of fishery performance and should be aimed for.			
Trigger reference point	A value between the LRP and TRP that triggers a management control designed to prevent further decline of the indicator towards the LRP.			
Management control	Also referred to as 'decision rules', these are pre-defined and specific management actions. Dynamic management controls vary according to the value of the PI relative to the reference points. This may be continuous, such that the level of management control is a function of the PI, or stepped, such that the management control is invoked when a specific value of the PI is reached; e.g. the LRP. Management controls may also be static, and implemented irrespective of the value of the PI			

4 WILEY-FISH and FISHERIES

fishers are social (Arlinghaus, 2006; Fowler et al., 2022; Magee et al., 2018); for example, catching trophy fish or obtaining a family meal (Graefe, 1980; Pascoe et al., 2019). These types of objectives are rarely acknowledged explicitly in fisheries management, mirroring a broader challenge to directly address social objectives in institutional approaches for fisheries sustainability (Stephenson et al., 2018). However, due in part to the emergence of ecosystem-based fisheries management (EBFM, FAO, 2003; Pikitch et al., 2004), there is an increasing focus on social objectives and their inclusion in HSs alongside the more common ecological and economic objectives (termed the "triple-bottom-line" [TBL] HSs, Dichmont et al., 2020; Fletcher et al., 2016; Smith et al., 2007; Stephenson et al., 2017). HSs with different types of objectives can be challenging to implement due to the tradeoffs between competing objectives and varying priorities among stakeholders, rights holders, and other user groups. Yet, recent research indicates the potential for optimisation across numerous objectives within complex multi-sector fisheries (Dichmont et al., 2020; Dowling et al., 2020). HSs may therefore be used to address socio-economic aspects of multi-sector fisheries (including RF), alongside ecological objectives.

As HSs are increasingly applied to more complex multi-sector fisheries (Dichmont et al., 2020), there is a need to understand the nature and extent of RF inclusion in existing strategies, define the current gap in inclusion between sectors, and inform the development of equitable strategies into the future. To address this, we examined RF inclusion in HSs for multi-sector marine fisheries in 15 regions of 11 nations. We focused on marine fisheries, because these more commonly involve multiple sectors, and on nations identified as having effective RF management (see Methods), because these are most likely to include RF in HSs when the sector is present. Specifically, we aimed to: 1) characterise the multi-sector marine fisheries that involve the RF sector with respect to; a) the other sectors involved; b) the environments fished; c) the gear types used; and d) whether RF occurs from shore or boat; 2) determine the elements specified for RF in HSs compared to those for other sectors, including performance indicators and management controls; and 3) identify the types of fishing objectives specified for RF and potential conflicts with other sectors. We discuss the risks associated with the observed exclusion of RF from HSs, both for achieving fishery performance for the sector and ensuring the sustainability of marine multi-sector fisheries.

METHODS 2

Nations were selected on the basis of an 'average' or 'good' score regarding the efficacy of RF management, as determined by Potts et al. (2020), and the availability of suitable experts (see below). We focused on nations with relatively good RF management because HSs from these nations are most likely to include RF where the sector is present within a multi-sector fishery. Canada was included 4672979, 0, Downloaded from https://

onlinelibrary. wiley com/doi/10.1111/faf.12781 by Carleton University Library, Wiley Online Library on [28/09/2023]. See

the Terms

and Conditions

s (https

library.wiley.com

) on Wiley Online Library

for rules

of use; OA articles

are

governed by the applicable Creative Commons License

despite a 'poor' score being recorded for the province of British Columbia because of the explicit incorporation of RF in fisheries policy at multiple jurisdictional levels (Potts et al., 2020). Two additional inclusions were the United Kingdom (UK) and São Paulo State, south-eastern Brazil; the former provides a contrasting case study of emerging RF management in a high-income country, while the latter provides a case study of high RF participation in a low- or middleincome country.

Expert knowledge was used to obtain information on HSs because these documents are often not publicly available or are contained within 'grey' literature that is difficult to locate using internet searches. Terminology for the same HS components also varies among regions, which may be misinterpreted by external practitioners, and language barriers provide additional challenges to HS interpretation. An expert can be defined as anyone with relevant and extensive or in-depth knowledge of a topic of interest that is not widely held by others (Krueger et al., 2012; Martin et al., 2012). Experts for the current study were mostly identified from the primary literature on RF. Some of these individuals identified additional experts in their nation to assist with specific regions. Based on expert recommendation, two nations were divided into separate regions for analysis; the United States (U.S.) was divided into four regions (NW, NE, SW, SE), and Spain was divided into two regions (Atlantic and Mediterranean). Experts included fisheries scientists, managers, and economists with 6-36 years of experience within their nation, as well as some with extensive international experience in fisheries research. All had experience with RF, and most experts indicated additional experience with either commercial or small-scale fisheries.

We used a multiple-round expert elicitation process based on the approach outlined in Martin et al. (2012). A questionnaire was used to elicit knowledge in three main areas: (1) the characteristics of multi-sector marine fisheries that involve the RF sector in the expert's region or nation; (2) the elements of a HS that have typically been specified for each fishing sector; and (3) the types of RF objectives addressed by HSs and the nature of any stated conflicts between sectors. Three fishing 'sectors' were considered - recreational, commercial, and small-scale. Recreational fishing is defined as 'fishing of aquatic animals (mainly fish) that do not constitute the individual's primary resource to meet basic nutritional needs and are not generally sold or otherwise traded on export, domestic or black markets' (FAO, 2012; Hyder et al., 2020). While it is acknowledged that small-scale fisheries are diverse and an all-encompassing definition is challenging (Kurien & Willmann, 2009), for the purposes of this study we consider the small-scale 'sector' to encompass typically traditional fishing involving households (as opposed to commercial companies), using a relatively small amount of capital and energy, relatively small fishing vessels (if any), making short fishing trips, close to shore, and mainly for local consumption (Di Cintio et al., 2022; FAO, 1999). Small-scale fishing includes subsistence, cultural, and artisanal activities, where catch from the latter may be sold but only in small quantities to local markets. Commercial fishing

was considered to be any fishing activity where the catch is sold and the operation is more substantial in scale than that encompassed by our small-scale definition.

The HS elements evaluated were those identified by Sloan et al. (2014) and are outlined in Table 1. Both conceptual (qualitative) and operational (quantitative) objectives were examined to distinguish between qualitative consideration of RF objectives and their explicit operationalisation within a HS framework. Management controls (decision rules) were specifically examined, to distinguish whether these were dynamic, that is, adjusted in response to assessment outcomes (e.g., increase and decrease of total allowable catch [TAC]), or merely statically applied (e.g., gear restrictions).

Following the initial elicitation round of the questionnaire, responses were screened for potential errors related to misinterpretation, and experts were individually contacted to clarify their responses. Experts were then provided with the preliminary results and given the opportunity to modify their responses.

Responses to most questions were provided on an ordinal fivepoint scale; 'almost never' (1), 'rarely' (2), 'often' (3), 'mostly' (4), and 'almost always' (5). This standardised the responses and facilitated direct comparison among sectors. Approximate proportional values were also assigned for each response category (e.g., mostly: ~75% of the time) to assist comprehension and reduce procedural variability among experts. A small number of responses were in short-answer format. When answering questions, experts were asked to consider all HSs for multi-sector fisheries that involve the RF sector in their region or nation. HSs are not necessarily developed for all multisector fisheries, so the number of HSs in a region is a subset of the number of multi-sector fisheries.

To limit misinterpretation biases, experts were provided with a defined scope and instructions for completing the questionnaire, including definitions of terms and a worked example. To ensure a focus on true HSs, experts were asked to avoid high-level management plans that provide only broad (conceptual) objectives, lack other HS components, are not stock-specific, and do not explicitly aim to control harvest. The questionnaire was distributed via email and completed remotely rather than in a shared environment, reducing the influence of group-based biases, including dominant personalities, subset polarisation, and 'group-think' (Martin et al., 2012). A comments section was provided, allowing experts to clarify responses if they thought it necessary.

Questionnaire data were explored using a combination of summary statistics and quantitative analyses. Medians and interquartile ranges were used to facilitate comparisons among groups based on ordinal scores. Permutational Multivariate ANOVA (PERMANOVA+, PRIMER-E) was used to test for differences in the suite of specified HS elements between sectors and principal coordinates analysis (PCO) was used to visualise the separation (Anderson et al., 2008). Permutations were based on a Euclidean distance matrix. Namibia was excluded from statistical analyses because only one HS has been developed for a multi-sector fishery that involves the RF sector.

3 | RESULTS

3.1 | RF in marine multi-sector fisheries

The RF sector shares removals from marine stocks with both commercial and small-scale sectors in nearly all regions examined, but the relative extent varies considerably (Figure 1). In most regions, the RF sector shares stocks more often with the commercial sector than the small-scale sector. This is 'almost always' the case in Spain – Atlantic, the UK, and Canada, and 'mostly' the case in Japan, Australia, and the eastern regions of the U.S. The opposite was reported in Germany, São Paulo – Brazil, Namibia, and Spain – Mediterranean, where the RF sector more commonly shares marine stocks with the small-scale sector. In the Bahamas and Norway, the RF sector shares marine stocks equally with the commercial and small-scale sectors.

RF, as a component of multi-sector marine fisheries, was reported to be more prevalent in the coastal nearshore environment and estuaries than offshore (Table 2). However, there were numerous exceptions; for example, RF in the Bahamas was more prevalent offshore and within estuaries than nearshore. Shore-based fishing was generally more prevalent than boat-based fishing, except in Canada and São Paulo – Brazil, where the opposite was reported. Both types were equally prevalent in Norway (Table 2).

As expected, the range of fishing gear types used by the RF sector within multi-sector fisheries was considerably narrower than other sectors (Figure 2). Hook-and-line was 'almost always' used, with spear, pot or trap, and hand collection methods receiving median scores between 'often' and 'rarely' (2.0–2.5, Figure 2). The recreational use of mesh/gill nets, dip nets, and cast nets was reported from some regions.

3.2 | HS elements specified for each fishing sector

In total, experts considered 339 harvest strategies for marine multisector fisheries with a RF sector. Regions with the greatest number of HSs considered were the U.S. – SE, Norway, and Japan, while those with the fewest were Germany, São Paulo – Brazil, and Namibia (Figure 1).

The combined suite of HS elements specified for the RF sector differed from those from the commercial sector (pseudo-t=2.638, p=.009) but was similar to those from the small-scale sector (pairwise PERMANOVA, pseudo-t=1.674, p=.090; Figure 3). A breakdown of scores for individual HS elements (see definitions in Table 1) indicated that all elements were more frequently specified for the commercial sector than either the RF or small-scale sector (Figure 4). RF was 'almost never' (1) or 'rarely' (2) mentioned in HSs from 40% (6 out of 15) of regions. In contrast, the commercial sector was at least 'often' (3) mentioned or 'almost always' (5) mentioned in 73% (11 out of 15) of regions (Figure 4). Exceptions were the four U.S. regions, which reported identical inclusions of all HS elements for both the RF and commercial sectors. Excluding the U.S., the least frequently specified HS elements (scoring 'almost never' [1]) for RF were the

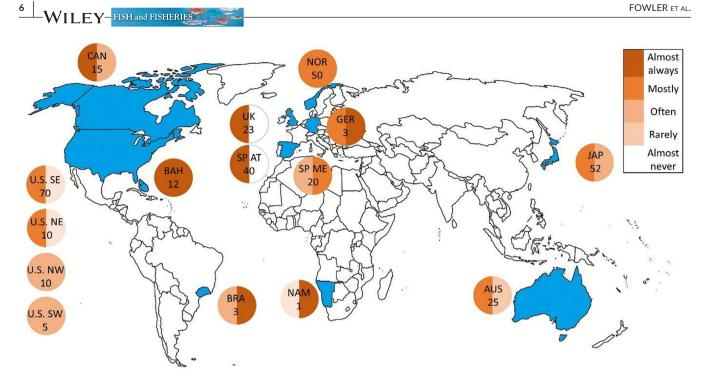


FIGURE 1 Regions included in the study (blue – abbreviated names for nations and regions fully described in Table 2). The colour scale indicates expert knowledge on the extent to which the RF sector is involved with marine fisheries that also include a commercial sector (left half of the circle) and a small-scale sector (right half of the circle) in each region. Numbers within circles indicate the approximate number of HSs considered, which is a subset of multi-sector fisheries in each region (see methods). Four regions are considered separately within the United States ("U.S.") and two regions are considered separately within Spain ("SP").

three types of reference points (Limit, Trigger, and Target), followed by operational objectives and dynamic management controls. These elements relate to quantitative monitoring and management, the associated values of which can be challenging to specify for RF. These HS elements were also the least frequently specified for the smallscale sector. Target reference points and management controls were the least frequently specified elements for the commercial sector.

The lowest scores for the RF sector across all HS elements were reported from the two case study regions of the UK and São Paulo – Brazil (Appendix S1). Elements were 'almost never' (1) specified for RF in HSs in these regions, with the exception of data collection in the UK, which was 'almost always' (5) specified, and management controls in São Paulo, which were 'rarely' (2) specified. These scores contrasted strongly with those for the commercial sector in the same regions, with HS elements 'almost always' specified in the UK and 'rarely' to 'mostly' specified in São Paulo.

Despite the relatively infrequent inclusion of RF in HS, experts from 87% (13 out of 15) of regions reported that inclusion has increased through time. Two exceptions were Namibia, where inclusion has reportedly decreased, and the U.S. – SW, where RF inclusion has reportedly been stable for the past decade.

3.3 | Types of objectives specified for the RF sector in HSs

Fishery sustainability was the most frequently specified objective for RF and was included in HSs from all regions that reported specific

objectives for the sector (13 regions, Table 3). The next most frequently specified objectives were maintaining catches within the RF sector allocation, maximising RF value, and catching many fish. Few regions reported social objectives that were unrelated to catch, such as enhancing social networking and spending time with friends and family. Exceptions to this were Norway and Spain – Mediterranean, which indicated that the objective 'enjoying the outdoors/communing with nature' was 'almost always' (5) and 'mostly' included in HSs from these regions, respectively. Norway also listed 'spending time with friends and family' as 'mostly' included.

The breadth of RF objectives included in HSs varied considerably among regions (Table 3). Spain – Mediterranean included all objectives for the sector at least 'rarely' (2), with the exception of maximising the bite (strike) rate. The U.S. – NE included all catch-related objectives but none of the non-catch-related objectives. Regions with fewer RF objectives focused on fisheries sustainability, maintaining catches within the RF sector allocation, maximising RF value, and catching many fish (e.g., Australia, UK).

3.4 | Conflicts specified in HSs

The inclusion of known conflicts between sectors in HSs also varied considerably among regions (Figure 5a). Even within the U.S., conflicts were 'almost always' included in HSs from the U.S. – NE and U.S. – SE but rarely in HSs from the U.S. – SW. Conflicts were mostly between the RF and commercial sectors, rather than the RF and small-scale sectors (Figure 5a). Conflicts with the RF sector were

FISH and FISHERIES

TABLE 2 Prevalence of RF by environment and fishing platform (boat vs. shore) within multi-sector fisheries in each region. Colours indicate expert knowledge on the prevalence of RF in each environment and platform.

Region	Coastal nearshore	Coastal offshore	Estuaries	Boat	Shore	
Australia						Almost always Mostly Often Rarely Almost never
Bahamas			1			
Brazil – São Paolo						
Canada						
Germany						
Japan						
Namibia						
Norway						
Spain – Atlantic Ocean						
Spain – Mediterranean Sea						
UK						
U.S. – NE						
U.S. – NW						
U.S. – SE						
U.S. – SW						

(https

rary.

ditions) on Wiley Online Library for rules

of use; OA articles are governed by the applicable Creative Commons License

4672979, 0, Downloaded from https://onlinelibrary.wiley.com/doi/10.1111/faf.12781 by Carleton University Library, Wiley Online Library on [28/09/2023]. See the Terms

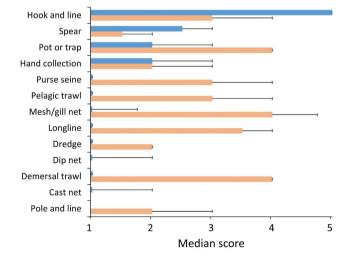


FIGURE 2 Types of fishing gear used by the RF (blue) and other (orange) sectors in marine multi-sector fisheries, expressed as a median score across 14 regions. Scores reflect expert knowledge on the prevalence of gear types used within each region, ranging from 5 ('almost always') through 1 ('almost never'). Error bars indicate third quartiles. Namibia was excluded from this analysis because only one HS for a multi-sector marine fishery was reported.

mostly related to competition for a limited resource, especially with respect to the allocation of that resource (Figure 5b). Other conflicts included different regulations between sectors and perceptions of unfairness, access rights, and a lack of appreciation for subsistence fisheries. Note that many of these cannot be directly addressed within a HS, but an inclusive HS may mitigate these conflicts to some extent.

4 | DISCUSSION

The limited inclusion of RF in HSs identified in the current study, together with the fact that RF plays a significant and often increasing role in the harvest of marine resources, raises uncertainty regarding the sustainability and management of marine multi-sector fisheries. Experts from numerous regions reported that RF was not even mentioned in HSs for fisheries where the activity was undertaken. The risks of not effectively including the RF sector in HSs are ecological, social, and economic, stemming from: (1) reduced likelihood of achieving fishery performance for the RF sector, to the point of systematic disadvantage; (2) uncertainty regarding the impacts of RF on target stocks and the broader ecosystem;



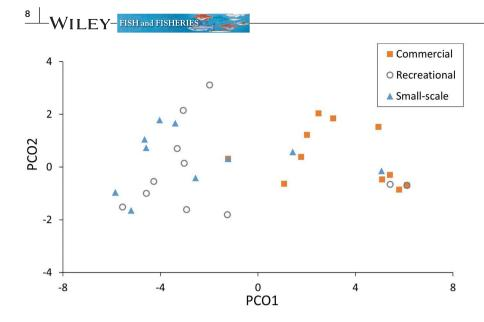


FIGURE 3 Principal coordinates analysis (PCO) comparing HS elements among sectors using expert scores on the extent to which each element was specified in the expert's region. Scores ranged from 5 ("almost always") through 1 ("almost never"). Namibia was excluded from this analysis because only one HS for a multi-sector marine fishery was reported.

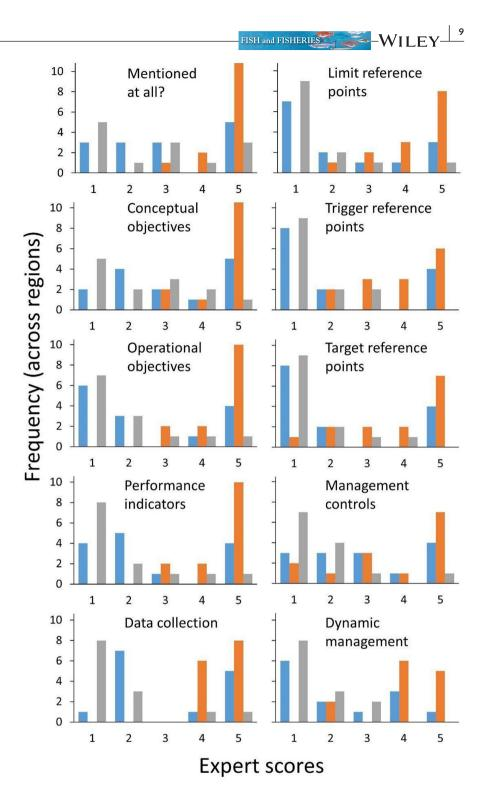
and (3) inequity among sectors, including reduced accountability of the RF sector for its contribution to fishing mortality. Given our focus on nations with relatively efficient RF governance (Potts et al., 2020), the issue is likely widespread and potentially more severe in nations with less effective policy and legislation regarding RF.

Omitting or only partially including RF in HSs reduces the likelihood of delivering optimal fisheries performance because the processes required to achieve fishing objectives are not established. For HS to function effectively, conceptual objectives must be translated into operational objectives, against which the performance of a fishery can be monitored using indicator metrics. Yet, operational objectives were one of the least frequently specified HS elements for the RF sector. Compounding this issue was the lack of reference points specified for the RF sector in many regions. Reference points provide both a target to aspire to and a limit below which fisheries performance is considered unacceptable. Without reference points, fishery performance cannot be explicitly assessed against the level required to achieve objectives. The risk of shifting baselines is also heightened because a reference to past performance is not formally retained (Pauly, 1995). Critically, the absence of a limit reference point for ecological objectives risks management inaction during a period when overfishing may be occurring (see Post et al., 2002, for example). While management decisions can be made ad hoc, their pre-emptive development and automatic application at particular levels of fishery performance is a requirement of HSs that provides certainty for stakeholders, rights-holders, and user groups while also optimising resource protection. It also avoids the need to reactively develop socio-economically detrimental management measures during periods of poor fishery performance that could disproportionately penalise one sector.

As stated, the formal incorporation of RF objectives into HSs necessitates the translation of each conceptual recreational objective into an operational objective associated with a quantitative performance indicator. These may be either directly (empirically) measured or analytically derived from a quantitative stock assessment. They can then either directly inform a harvest control rule and the resultant adjustment of management measures, or they can be used to evaluate the performance of the HS. For example, a performance indicator of strike rate might be compared to a target and limit reference point value, and this performance measure combined with others to inform an adjustment to the total allowable catch (TAC) and hence the recreational bag limit. On the other hand, a time-series of strike rate might not contribute to a harvest control rule, but be used to determine whether a HS is performing well against this objective. Operationalising RF objectives explicitly within a HS can directly address certain forms of inter-sectoral conflict, either gualitatively by enabling trade-offs to be explicitly identified and discussed or quantitatively by each sector weighting the performance indicators and having these contribute to a sector-specific objective function, where the management outcome is adjusted until a cross-sector overall optimum is achieved (Dowling et al., 2020).


We identified significant cross-sectoral inequities in HS development for multi-sector fisheries that may lead to inequities in fishery performance and resource accountability. The more frequent inclusion of HS components for the commercial sector relative to the RF and small-scale sectors delivers fishery performance in favour of the commercial sector. While some degree of fishery performance for other sectors is likely to be achieved with commercial objectives, this will depend on the overlap among sectors and the scale of RF relative to commercial fishing. For example, increasing stock biomass from a low level is likely to benefit all sectors initially, but some recreational fishers may desire a 'trophy' fishery with a high likelihood of encountering large fish and thus a higher stock biomass and age structure. However, the great diversity within the RF sector itself means the objectives of at least some RF groups will be met at a stock biomass level consistent with achieving commercial objectives (see Fowler et al., 2022). Small-scale fishers may want more medium-sized fish to efficiently feed community groups, while commercial fishers for the same stock are likely to value catches that maximise profit, which may be achieved at a lower stock biomass (Hilborn, 2007). The rates of fishing mortality required to achieve

FIGURE 4 Expert scores indicating the degree to which each HS element was included for each fishing sector in 14 regions. Scores ranged from 5 ('almost always') through 1 ('almost never'). Blue: RF sector, orange: commercial sector, grey: small-scale sector. Namibia was excluded from this analysis because only one HS for a multi-sector marine fishery was reported.



these objectives are different; hence, a compromise (trade-off) on exploitation rates would likely be required to balance the objectives of all sectors. The more frequent inclusion of HS components for commercial fishing also places primary accountability for the resource on that sector, which may not appropriately reflect contributions to fishing mortality from other sectors.

The need for explicit compromise between commercial, smallscale, and RF sectors is likely to increase for marine fisheries, given that HSs are being applied to more complex multi-sector scenarios (Dichmont et al., 2020) and recreational fishers share many stocks with other sectors (Figure 1). Increasing consideration of triplebottom-line objectives (ecological, economic, and social) within HSs will also likely increase explicit trade-offs with the RF sector, given that a large proportion of RF objectives are social (Fowler et al., 2022) and will likely conflict with other types of fishing objectives, particularly economic ones (Dowling et al., 2020). The limited inclusion of known sectoral conflicts in HSs from numerous regions suggests that objectives requiring compromise, and their implications for achieving equitable fishery performance, are likely not fully realised. While the most common source of conflict between recreational and



upon, can be achieved within a HS.

2019; Radford et al., 2018).

11 commercial fishers - resource allocation - is outside of the scope of a HS, the maintenance of those sectoral allocations, once decided The limited data collection specified for both recreational and small-scale fishing suggests uncertainty in the assessment of fishery performance and indicates that target stocks in numerous regions may be at increased risk of overexploitation. Sector-specific monitoring of retained catch is obviously required to understand total fishing mortality in multi-sector fisheries. Monitoring of each sector is also required to account for additional sources of mortality that are sector-specific, for example, discarding of undersized fish by the commercial sector and post-release mortality from the recreational sector, which can be substantial relative to retained catch. Underestimating mortality may lead to an overestimation of future biomass in HSs that rely on model-based stock assessment. Knowledge of sector-specific harvest is required to specify effective management measures within HSs to collectively reduce or increase fishing mortality in line with achieving fishery objectives. While the extent of these issues clearly depends on the relative magnitude of harvest among sectors, data on sector-specific harvest is at least initially required to make this determination. Although the collection of representative RF data is challenging, it is essential given that mortality from RF equals or exceeds that of commercial fishing in many marine fisheries (Brown, 2016; Coleman et al., 2004; Cooke & Cowx, 2006; Hyder et al., 2018; Ihde et al., 2011; Lewin et al., 2006, In our analysis, we focused on federal fisheries in the U.S., which are all subject to the Magnuson-Stevens Fishery Conservation and Management Act (MSA, 2007). The equal inclusion of RF and commercial fishing in HSs in the U.S. is largely driven by the MSA. The MSA requires consideration of resource use for both sectors, operating under the premise that, "...fishery resources must be conserved and managed in such a way as to assure that an optimum supply of food and other fish products, and that recreational opportunities involving fishing are available on a continuing basis and that irreversible or long-term adverse effects on fishery resources are minimized" (Cloutier, 1996; Dell'Apa et al., 2012). Fisheries managers are also directed to achieve optimum yield for a fishery, defined in Section 3 (33) as "the amount of fish which-(A) will provide the greatest overall benefit to the Nation, particularly with respect to food production and recreational opportunities...(B) is prescribed as such on the basis of the maximum sustainable yield from the fishery, as reduced by any relevant economic, social, or ecological factor..." However, other regions investigated in the current study also have legislation mandating consideration of RF opportunities (e.g., Australia), so it is

4672979, 0, Downloaded from https://onlinelibrary.wiley.com/doi/10.1111/faf.12781 by Carleton University Library, Wiley Online Library on [28/09/2023]. See the Terms

and Conditi

(http

ibrary.

on Wiley Online Library

for rules

of use; OA articles are

governed by the applicable Creative Commons License

HSs in most U.S. regions also included a range of catch-related objectives likely to be of direct importance to the RF sector (e.g., catching many fish). While a number of these objectives may be indirectly achieved in other regions via more commonly applied ecological objectives related to stock biomass, their explicit inclusion in the U.S. HSs, via the optimum yield mandate, at least facilitate some

unclear why such legislation has not resulted in greater inclusion of

the RF sector within HSs in those regions, as it has in the U.S.

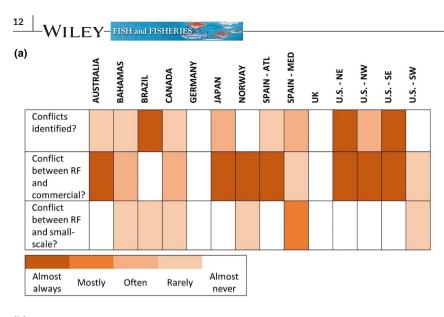
U.S. - SW U.S. SE ž U.S. NR -U.S. YU - Med Spain Spain - Atl Norway Japan Germany Canada Bahamas Australia Von-catch-related objectives networking, or 'social Enjoying the outdoors/ friends and family communing with Spending time with Enhancing social capital' nature

(Continued)

ო

TABLE

FIGURE 5 Conflicts between RF objectives and those of other sectors in HSs for marine multi-sector fisheries: (a) the extent to which known conflicts are explicitly stated in HSs and which sectors are involved in each region, and (b) the frequency of specific types of conflicts, as reported by experts. Namibia was excluded because only one HS for a multisector marine fishery was reported.



(b)

Description of the conflict			
Competition for a limited resource especially with respect to allocation of that resource	11		
Lack of appreciation for subsistence fisheries	2		
Differential regulations and perceptions of unfairness	2		
Restricted access to fishing areas	2		
Inequity of size limit between sectors	2		
Lack of knowledge of fisheries	1		
Blurred lines between commercial and recreational	1		

Blurred lines between commercial and recreational level of direct monitoring and assessment of success. Importantly, the focus on federal fisheries in the U.S. tends to depict the best cases for RF inclusion within HSs, as few coastal states have statutes similar to the MSA that guide fisheries management at the state level. Fisheries that primarily operate in state waters were included in some regions in the current study but only fisheries that are managed through cooperative state/federal plans and, therefore, fall under the MSA (e.g., summer flounder, black sea bass, and scup in the Northeast; salmon on the West Coast). Exclusion of most state-

level fisheries likely increased the RF inclusion scores relative to a

more exhaustive treatment of all U.S. fisheries.

Results from the two case-study regions of the UK and São Paulo – Brazil indicate that poor inclusion of the RF sector in HSs can occur irrespective of the prominence of RF and its developed governance structures. Although the per capita participation rate for marine RF in the UK is moderate relative to other European nations, the UK has the second highest number of recreational fishers and number of days fished per year in the Atlantic, as well as the highest annual average expenditure per marine recreational fisher in Europe (Hyder et al., 2018). Commercial fisheries governance in the UK is also well developed, as evidenced by our finding that HS components of the commercial sector are 'almost always' included in HSs. The UK therefore provides a stark example of the HS gap that can develop between sectors, even where developed governance structures for fishing exist. This situation may have arisen from a common view in the UK that RF is a right rather than an extractive

activity to be regulated and managed alongside commercial fishing (Pawson et al., 2008). However, this situation is changing rapidly with the implementation of the UK Fisheries Act (2020), which has embedded recreational fisheries into the fisheries management process. Within this, there is provision for the development of Fisheries Management Plans for many stocks that are co-designed by all sectors. This means that recreational fisheries are fully embedded and can engage in the fisheries management process. The process had not commenced when our initial survey was distributed, so these changes are not captured in the current analysis. At the time of writing, it was too early to identify outcomes from the development of Fisheries Management Plans, but early indications are positive with good engagement of recreational fishers (e.g., for European sea bass). In the state of São Paulo - Brazil, poor inclusion of RF in HSs likely stems from the limited capacity of fisheries management to keep pace with a rapidly growing sector (Arlinghaus et al., 2021; Barcellini et al., 2013). Catches for particular stocks in the state of São Paulo now exceed those of the commercial sector, and small-scale fishers are transitioning to RF guiding services (Freire et al., 2016; Motta et al., 2016). Research and data collection for RF are also considerably lagging behind those for the commercial sector (Freire et al., 2016), presenting challenges for the development of RF-specific HS components. The HS gap between the RF and commercial sectors was less severe in São Paulo than in the UK, due to the only moderate inclusion of HS components for the commercial sector in São Paulo.

Identifying the cause(s) of limited RF inclusion in HSs is a critical first step towards addressing the issue. There are numerous potential and interrelated explanations, including: (1) a legacy of focusing on the historically more regulated commercial sector; (2) a lack of sectoral acknowledgement and thus lack of policy goals for RF in fisheries governance structures; (3) an assumption that the objectives of all sectors will be met by achieving those of the commercial sector; (4) a misconception that RF catch is insignificant and that catch-andrelease has little or no impact; (5) challenges involved with regular and accurate monitoring of RF, together with limited ability to control total catch in response to assessment outcomes, due largely to the open-access nature of most RF; (6) failure to address socioeconomic aspects of sustainability; (7) a primarily harvest-based approach to decisions regarding the exclusion of sectors from HSs (e.g., prior resource allocation); and (8) limited organisation of the RF sector (e.g., lack of a 'peak body') and resulting challenges with representative engagement in management processes. Decisions to exclude a sector from a HS are often made via management processes that precede HS development and may be based on a limited range of criteria, most commonly an arbitrary threshold of harvest that is considered significant. Such an approach already fails to consider social and non-harvest-related economic aspects of sustainability because the fishery objectives of the RF sector are often socioeconomic and decoupled from retained catch. A continued focus on ecological sustainability in HSs, potentially at the expense of socioeconomic considerations (Cevenini et al., 2023), is clear from the types of objectives specified for the RF sector in HSs considered in the current study (Table 3), although objectives regarding value for recreational and charter fishers were often included in numerous regions. The focus on ecological objectives for the RF sector likely mirrors a broader issue regarding limited implementation of the TBL in fishery HSs (Dowling et al., 2020), because articulating operational social objectives is challenging, as is relating economic objectives to the level of harvest.

While all fisheries have unique characteristics that limit generalisations, knowledge of operational scenarios that commonly involve RF will assist in planning for HSs applied to multi-sector fisheries. Unsurprisingly, our results indicate that RF is more likely to be a consideration in HSs for nearshore, rather than offshore multi-sector, fisheries due to ease of access. However, this may not be the case for island nations with a relatively narrow continental shelf, such as the Bahamas in our study (Sahoo et al., 2019). In these circumstances, RF may be more prevalent in offshore areas, and HSs may need to integrate the objectives and activities of the RF sector with those of large, valuable, and often international commercial fleets. Development of such HSs would particularly benefit from pre-established resource allocation between sectors, with allocation based on factors beyond mere harvest fraction, particularly given the prevalence of catchand-release in offshore game fisheries (Whitelaw, 2003).

The prominence of shore-based RF in most regions raises issues regarding the capacity to monitor and assess the sector within HSs, which may affect the achievement of fishing objectives. While RF is generally challenging to monitor, shore-based catch and effort 4672979, 0, Downloaded from https://onlinelibrary.wiley.com/doi/10.1111/faf.12781 by Carleton University Library, Wiley Online Library on [28/09/2023]. See

the Terms

and Condition

(https

ibrary.wiley.com

) on Wiley Online Library

for rules

of use; OA articles are

governed by the applicable Creative

are particularly difficult to quantify due to the large and often unknown number of access points and broad spatial scale of potential effort. The activity is therefore frequently overlooked or omitted from stock assessments and HSs (Hartill et al., 2012; Hyder et al., 2014, 2018, 2020; Smallwood et al., 2012; Tate et al., 2020). Remote monitoring methods, including cameras and drones, may offer cost-effective solutions for ongoing monitoring of shore-based effort, but not catch (Desfosses et al., 2019; Smallwood et al., 2012). Novel approaches using smartphone apps could also be used (Skov et al., 2021), but the issues around bias also need to be assessed (Venturelli et al., 2017). Offsite surveys are not affected by the number of access points, but data may not be precise enough to determine fishery performance relative to predetermined reference points, for example, target or limit reference points. Ultimately, the type of RF monitoring required will be dictated by the objectives and performance indicators. Whole-of-stock monitoring and assessment are not necessarily required to achieve objectives within a HS, and a relative comparison of metrics obtained from smaller-scale on-site surveys over time may be sufficient to monitor fishery performance and support management measures for the RF sector.

The narrow range of gear types reported for RF in multi-sector fisheries suggests relative gear efficiency should be considered when attempting to achieve objectives for the sector within HSs. Common RF gear types, including hook-and-line and spear, are generally less efficient than nets and long lines that are more commonly used by the commercial sector. Such inefficiencies may result in poorer fishery performance for the RF sector relative to other sectors at the same level of stock biomass. For example, a stock with low biomass may still be viable for boat-based commercial fishers using nets but be too depleted to deliver an adequate strike rate for shore-based recreational fishers using hook-and-line (but see Kleiven et al., 2020). Differential management controls between sectors may exacerbate gear-based fisheries performance inequity, for example, lower minimum size limits for the commercial sector compared to the RF sector. Differential fishery performance among sectors may be addressed in HSs via a compromise on reference points; for example, adopting a higher limit reference point for stock biomass in the previous example to ensure that unacceptable performance for the RF sector is not reached without substantial management intervention. Importantly, for the RF sector more than others, care must be taken when attempting to interpret fishery performance in relation to efficiency. Considerable fishery performance may be realised by recreational fishers at low efficiencies depending on other objectives that relate to the fishing experience (e.g., scenic beauty of the fishing location). In fact, the primacy of non-catchrelated objectives in some fisheries may drive continued RF effort at low stock biomass, maintaining RF satisfaction to the potential detriment of other sectors that rely on yield. Controlling total RF effort is challenging but likely essential for achieving fishery performance for, and accountability of, all sectors within multi-sector fisheries (Post et al., 2002).

The use of expert knowledge in the current study allowed an efficient international exploration of HSs, their elements, and the

-WILEY-FISH and FISHERIES

relative inclusion of the different fishing sectors. However, as with all elicitations of expert knowledge, our results were potentially influenced by respondent and procedural biases that cannot be fully accounted for (Martin et al., 2012). Although a range of bias control procedures were used (see Methods), only 1–3 experts could be engaged from each region, and their responses may have been biased by their particular area of expertise and the completeness of their knowledge of HSs, among other things. Despite this, we believe it unlikely that biases substantially affected the findings of the current study, given the consistent results among most nations whose experts completed their questionnaires separately.

The substantial gap between sectors with respect to their inclusion in HSs risks the ecological and socio-economic sustainability of marine fisheries, and we recommend it be addressed as a matter of urgency. RF stakeholder groups are becoming more engaged with fisheries management and are increasingly demanding such inclusion, recognising that exclusion can lead to a systemic disadvantage for the sector. Fisheries organisations should undertake a review of RF at the fishery level to evaluate the magnitude of sustainability risk posed by the sector's partial or total exclusion from HSs. This may require the establishment or improvement of RF data collection, both with respect to catch and effort but also social and economic aspects. Consideration should also be given to management measures that can control total mortality arising from RF, something that cannot be achieved via the typical daily bag limits applied to openaccess fisheries with a large number of recreational fishers that may engage in catch-and-release. In parallel, existing HSs should be revised with engagement of RF representatives to ensure that the objectives of the sector are accurately captured and that suitable HS components and additional elements are established to achieve those objectives. To avoid future perpetuation of sectoral inequity in HSs, we recommend that nations establish legislation and policy that precisely specifies the requirements for inclusion of each sector within HSs, along with additional management policies, goals, and procedures that support the development of HSs, such as allocation policies and processes. The power imbalance between the RF and commercial sectors should also be acknowledged and controlled for during the HS development process, to ensure equitability of stakeholder input and the resulting outcome.

ACKNOWLEDGEMENTS

This research was supported by a grant from the Fisheries Research and Development Corporation (FRDC 2019–021) and the New South Wales Recreational Fishing Saltwater Trust (RFSWT DPIS050). HVS received financial support from the Federal Ministry of Education and Research of Germany in the framework of marEEshift (project no. 01LC1826B). KH and WP were supported by funding from United Kingdom Research and Innovation (UKRI) Global Challenges Research Fund (GCRF), One Ocean Hub (Grant Ref: NE/S008950/1).

CONFLICT OF INTEREST STATEMENT

The authors have no conflicts of interest to declare.

DATA AVAILABILITY STATEMENT

Data related to this publication are available from the corresponding author on reasonable request.

ORCID

Ashley M. Fowler https://orcid.org/0000-0003-3075-7066 Natalie A. Dowling https://orcid.org/0000-0003-2699-1247 Jeremy M. Lyle https://orcid.org/0000-0001-9670-5854 Josep Alós https://orcid.org/0000-0003-4385-9539 Andy J. Danylchuk https://orcid.org/0000-0002-8363-0782 Keno Ferter https://orcid.org/0000-0002-7201-2786 Daniel K. Lew https://orcid.org/0000-0002-3394-138X Nicholas Meadows https://orcid.org/0000-0003-2998-9249 Kjell Nedreaas https://orcid.org/0000-0003-2004-8194 Faith A. Ochwada-Doyle https://orcid.

org/0000-0002-9810-7716

Warren Potts [©] https://orcid.org/0000-0002-6707-0383 David Records [®] https://orcid.org/0000-0002-3387-9731 Harry V. Strehlow [®] https://orcid.org/0000-0001-8765-3845 Sean R. Tracey [®] https://orcid.org/0000-0002-6735-5899 Jun-ichi Tsuboi [®] https://orcid.org/0000-0001-7615-6341 Jon Helge Vølstad [®] https://orcid.org/0000-0001-8738-8543 Rowan C. Chick [®] https://orcid.org/0000-0002-9397-6664

REFERENCES

- Anderson, M. J., Gorley, R. N., & Clarke, K. R. (2008). PERMANOVA+ for PRIMER: Guide to Software and Statistical Methods. PRIMER-E.
- Arlinghaus, R. (2006). On the apparently striking disconnect between motivation and satisfaction in recreational fishing: the case of catch orientation of German anglers. North American Journal of Fisheries Management, 26, 592–605. https://doi.org/10.1577/M04-220.1
- Arlinghaus, R., Aas, Ø., Alós, J., Arismendi, I., Bower, S., Carle, S., Czarkowski, T., Freire, K. M., Hu, J., Hunt, L. M., & Lyach, R. (2021).
 Global Participation in and Public Attitudes Toward Recreational Fishing: International Perspectives and Developments. *Reviews in Fisheries Science & Aquaculture*, 29, 1-38. https://doi. org/10.1080/23308249.2020.1782340
- Arlinghaus, R., Abbott, J. K., Fenichel, E. P., Carpenter, S. R., Hunt, L. M., Alós, J., Klefoth, T., Cooke, S. J., Hilborn, R., Jensen, O. P., Wilberg, M. J., Post, J. R., & Manfredo, M. J. (2019). Opinion: Governing the recreational dimension of global fisheries. *Proceedings of the National Academy of Sciences*, 116, 5209–5213. https://doi. org/10.1073/pnas.190279611
- Arlinghaus, R., Mehner, T., & Cowx, I. G. (2002). Reconciling traditional inland fisheries management and sustainability in industrialized countries, with emphasis on Europe. Fish and Fisheries, 3, 261–316. https://doi.org/10.1046/j.1467-2979.2002.00102.x
- Arlinghaus, R., Tillner, R., & Bork, M. (2015). Explaining participation rates in recreational fishing across industrialised countries. *Fisheries Management and Ecology*, 22, 45–55. https://doi.org/10.1111/ fme.12075
- Barcellini, V. C., Motta, F. S., Martins, A. M., & Moro, P. S. (2013). Recreational anglers and fishing guides from an estuarine protected area in southeastern Brazil: Socioeconomic characteristics and views on fisheries management. *Ocean and Coastal Management*, 76, 23–29. https://doi.org/10.1016/j.ocecoaman.2013.02.012
- Bower, S. D., Aas, Ø., Arlinghaus, R., Douglas Beard, T., Cowx, I. G., Danylchuk, A. J., Freire, K. M., Potts, W. M., Sutton, S. G., & Cooke,

S. J. (2020). Knowledge gaps and management priorities for recreational fisheries in the developing world. *Reviews in Fisheries Science* & *Aquaculture*, 28, 518–535. https://doi.org/10.1080/23308 249.2020.1770689

- Brown, C. J. (2016). Social, economic and environmental effects of closing commercial fisheries to enhance recreational fishing. *Marine Policy*, 73, 204–209. https://doi.org/10.1016/j.marpol.2016.08.010
- Butterworth, D. S., & Punt, A. E. (1999). Experiences in the evaluation and implementation of management procedures. *ICES Journal of Marine Science*, 56, 985–998. https://doi.org/10.1006/jmsc.1999.0532
- Cevenini, F., Andrews, B., Muench, A., Lamb, P., Ferrini, S., & Hyder, K. (2023). Assessing the welfare impacts of changes in recreational fisheries management: A modelling approach for European sea bass. *Marine Policy*, 148, 105408. https://doi.org/10.1016/j. marpol.2022.105408
- Cisneros-Montemayor, A. M., & Sumaila, U. R. (2010). A global estimate of benefits from ecosystem-based marine recreation: potential impacts and implications for management. *Journal of Bioeconomics*, 12, 245–268. https://doi.org/10.1007/s10818-010-9092-7
- Cloutier, T. M. (1996). Conflicts of interest on regional fishery management councils: corruption or cooperative management. Ocean & Coastal Law Journal, 2, 101 digitalcommons.mainelaw.maine.edu/ oclj/vol2/iss1/4.
- Coleman, F. C., Figueira, W. F., Ueland, J. S., & Crowder, L. B. (2004). The impact of United States recreational fisheries on marine fish populations. *Science*, 305, 1958–1960. https://doi.org/10.1126/scien ce.1100397
- Cooke, S. J., & Cowx, I. G. (2004). The role of recreational fishing in global fish crises. Bioscience, 54, 857–859. https://doi.org/10.1641/0006-3568(2004)054[0857:TRORFI]2.0.CO;2
- Cooke, S. J., & Cowx, I. G. (2006). Contrasting recreational and commercial fishing: Searching for common issues to promote unified conservation of fisheries resources and aquatic environments. *Biological Conservation*, 128, 93–108. https://doi.org/10.1016/j. biocon.2005.09.019
- Dell'Apa, A., Schiavinato, L., & Rulifson, R. A. (2012). The Magnuson-Stevens act (1976) and its reauthorizations: Failure or success for the implementation of fishery sustainability and management in the US? *Marine Policy*, 36, 673–680. https://doi.org/10.1016/j. marpol.2011.11.002
- Desfosses, C., Adams, P., Blight, S., Smallwood, C., & Taylor, S. (2019). The feasibility of using remotely piloted aircraft systems (RPAS) for recreational fishing surveys in Western Australia. *Fisheries Occasional Publications*, 137, 39 https://www.fish.wa.gov.au/Documents/ occasional_publications/fop137.pdf
- Di Cintio, A., Scianna, C., & Prato, G. (2022). Analysis of small-scale fisheries value chain: An interview-based approach in Italian marine protected areas. *Fisheries Research*, 252, 106358. https://doi. org/10.1016/j.fishres.2022.106358
- Dichmont, C. M., Dowling, N. A., Pascoe, S., Cannard, T., Pears, R. J., Breen, S., Roberts, T., Leigh, G. M., & Mangel, M. (2020). Operationalizing triple bottom line harvest strategies. *ICES Journal of Marine Science*, 78, 731–742. https://doi.org/10.1093/icesjms/fsaa033
- Dowling, N. A., Dichmont, C. M., Haddon, M., Smith, D. C., Smith, A. D. M., & Sainsbury, K. (2015a). Guidelines for developing formal harvest strategies for data-poor species and fisheries. *Fisheries Research*, 171, 130–140. https://doi.org/10.1016/j.fishres.2014.09.013
- Dowling, N. A., Dichmont, C. M., Haddon, M., Smith, D. C., Smith, A. D. M., & Sainsbury, K. (2015b). Empirical harvest strategies for datapoor fisheries: a review of the literature. *Fisheries Research*, 171, 141–153. https://doi.org/10.1016/j.fishres.2014.11.005
- Dowling, N. A., Dichmont, C. M., Leigh, G. M., Pascoe, S., Pears, R. J., Roberts, T., Breen, S., Cannard, T., Mamula, A., & Mangel, M. (2020). Optimising harvest strategies over multiple objectives and

stakeholder preferences. *Ecological Modelling*, 435, 109243. https://doi.org/10.1016/j.ecolmodel.2020.109243

- FAO (1999). FAO Fisheries Technical Paper. No. 382 (p. 113). Rome. https:// www.fao.org/3/x2465e/x2465e00.htm
- FAO. (2003). Fisheries management. 2. The ecosystem approach to fisheries. FAO Technical Guidelines for Responsible Fisheries 4 (p. 112). Food and Agriculture Organization of the United Nations.
- FAO. (2012). Recreational fisheries. FAO Technical Guidelines for Responsible Fisheries 13 (p. 176). Food and Agriculture Organization of the United Nations.
- Fletcher, W. J., Wise, B. S., Joll, L. M., Hall, N. G., Fisher, E. A., Harry, A. V., Fairclough, D. V., Gaughan, D. J., Travaille, K., Molony, B. W., & Kangas, M. (2016). Refinements to harvest strategies to enable effective implementation of Ecosystem Based Fisheries Management for the multi-sector, multi-species fisheries of Western Australia. *Fisheries Research*, 183, 594–608. https://doi.org/10.1016/j.fishres.2016.04.014
- Fowler, A. M., Ochwada-Doyle, F. A., Dowling, N. A., Folpp, H., Hughes, J. M., Lowry, M. B., Lyle, J. M., Lynch, T. P., Miles, N. G., & Chick, R. C. (2022). Integrating recreational fishing into harvest strategies: linking data with objectives. *ICES Journal of Marine Science*, 79, 285– 307. https://doi.org/10.1093/icesjms/fsab270
- Freire, K. M. F., Tubino, R. A., Monteiro-Neto, C., Andrade-Tubino, M. F., Belruss, C. G., Tomás, A. R. G., Tutui, S. L. S., Castro, P. M. G., Maruyama, L. S., Catella, A. C., & Crepaldi, D. V. (2016). Brazilian recreational fisheries: current status, challenges and future direction. *Fisheries Management and Ecology*, 23, 276–290. https://doi. org/10.1111/fme.12171
- Froese, R., Branch, T. A., Proelß, A., Quaas, M., Sainsbury, K., & Zimmermann, C. (2011). Generic harvest control rules for European fisheries. *Fish and Fisheries*, 12, 340–351. https://doi. org/10.1111/j.1467-2979.2010.00387.x
- Graefe, A. R. (1980). The relationship between level of participation and selected aspects of specialization in recreational fishermen. Unpublished Doctoral Dissertation. Texas A&M University https://hdl.handle. net/1969.1/DISSERTATIONS-647453
- Harford, W. J., Amoroso, R., Bell, R. J., Caillaux, M., Cope, J. M., Dougherty, D., Dowling, N. A., Hurd, F., Lomonico, S., Nowlis, J., & Ovando, D. (2021). Multi-Indicator Harvest Strategies for Data-Limited Fisheries: A Practitioner Guide to Learning and Design. *Frontiers in Marine Science*, *8*, 757877. https://doi.org/10.3389/ fmars.2021.757877
- Hartill, B. W., Cryer, M., Lyle, J. M., Rees, E. B., Ryan, K. L., Steffe, A. S., Taylor, S. M., West, L., & Wise, B. S. (2012). Scale-and contextdependent selection of recreational harvest estimation methods: the Australasian experience. North American Journal of Fisheries Management, 32, 109–123. https://doi.org/10.1080/02755 947.2012.661387
- Hilborn, R. (2007). Defining success in fisheries and conflicts in objectives. Marine Policy, 31, 153–158. https://doi.org/10.1016/j. marpol.2006.05.014
- Holder, P. E., Jeanson, A. L., Lennox, R. J., Brownscombe, J. W., Arlinghaus, R., Danylchuk, A. J., Bower, S. D., Hyder, K., Hunt, L. M., Fenichel, E. P., & Venturelli, P. A. (2020). Preparing for a changing future in recreational fisheries: 100 research questions for global consideration emerging from a horizon scan. *Reviews in Fish Biology and Fisheries*, 30, 137–151. https://doi.org/10.1007/s1116 0-020-09595-y
- Hyder, K., Armstrong, M., Ferter, K., & Strehlow, H. V. (2014). Recreational sea fishing – the high value forgotten catch. *ICES INSIGHT*, 51, 8– 15. https://www.ices.dk/news-and-events/news-archive/news/ Documents/Pages%20from%20ICES%20Insight%202014.pdf
- Hyder, K., Maravelias, C. D., Kraan, M., Radford, Z., & Prellezo, R. (2020). Marine recreational fisheries-current state and

-WILFY-FISH and FISHERIES

future opportunities. *ICES Journal of Marine Science*, 77, 2171–2180. https://doi.org/10.1093/icesjms/fsaa147

- Hyder, K., Weltersbach, M. S., Armstrong, M., Ferter, K., Townhill, B., Ahvonen, A., Arlinghaus, R., Baikov, A., Bellanger, M., Birzaks, J., & Borch, T. (2018). Recreational sea fishing in Europe in a global context—Participation rates, fishing effort, expenditure, and implications for monitoring and assessment. *Fish and Fisheries*, *19*, 225– 243. https://doi.org/10.1111/faf.12251
- Ihde, T. F., Wilberg, M. J., Loewensteiner, D. A., Secor, D. H., & Miller, T. J. (2011). The increasing importance of marine recreational fishing in the US: challenges for management. *Fisheries Research*, 108, 268– 276. https://doi.org/10.1016/j.fishres.2010.12.016
- Kleiven, A. R., Moland, E., & Sumaila, U. R. (2020). No fear of bankruptcy: the innate self-subsidizing forces in recreational fishing. ICES Journal of Marine Science, 77, 2304–2307. https://doi.org/10.1093/ icesjms/fsz128
- Krueger, T., Page, T., Hubacek, K., Smith, L., & Hiscock, K. (2012). The role of expert opinion in environmental modelling. *Environmental Modelling & Software*, 36, 4–18. https://doi.org/10.1016/j.envso ft.2012.01.011
- Kurien, J., & Willmann, R. (2009). Special Considerations for Small-Scale Fisheries Management in Developing Countries. In K. L. Cochrane & S. M. Garcia (Eds.), A Fishery Manager's Guidebook. FAO and Wiley-Blackwell.
- Lewin, W.-C., Arlinghaus, R., & Mehner, T. (2006). Documented and potential biological impacts of recreational fishing: insights for management and conservation. *Reviews in Fisheries Science and Aquaculture*, 14, 305–367. https://doi.org/10.1080/1064126060 0886455
- Lewin, W. C., Weltersbach, M. S., Ferter, K., Hyder, K., Mugerza, E., Prellezo, R., Radford, Z., Zarauz, L., & Strehlow, H. V. (2019). Potential environmental impacts of recreational fishing on marine fish stocks and ecosystems. *Reviews in Fisheries Science and Aquaculture*, 27, 287–330. https://doi.org/10.1080/23308 249.2019.1586829
- Magee, C., Voyer, M., McIlgorm, A., & Li, O. (2018). Chasing the thrill or just passing the time? Trialing a new mixed methods approach to understanding heterogeneity amongst recreational fishers based on motivations. *Fisheries Research*, 199, 107–118. https://doi. org/10.1016/j.fishres.2017.11.026
- Martin, T. G., Burgman, M. A., Fidler, F., Kuhnert, P. M., Low-Choy, S., McBride, M., & Mengersen, K. (2012). Eliciting expert knowledge in conservation science. *Conservation Biology*, 26, 29–38. https://doi. org/10.1111/j.1523-1739.2011.01806.x
- McPhee, D. P., Leadbitter, D., & Skilleter, G. A. (2002). Swallowing the bait: is recreational fishing in Australia ecologically sustainable? *Pacific Conservation Biology*, *8*, 40–51. https://doi.org/10.1071/ PC020040
- Motta, F., Mendonça, J., & Moro, P. (2016). Collaborative assessment of recreational fishing in a subtropical estuarine system: a case study with fishing guides from south-eastern Brazil. Fisheries Management and Ecology, 23, 291–302. https://doi.org/10.1111/ fme.12172
- Pascoe, S., Cannard, T., Dowling, N. A., Dichmont, C. M., Breen, S., Roberts, T., Pears, R. J., & Leigh, G. M. (2019). Developing harvest strategies to achieve ecological, economic and social sustainability in multi-sector fisheries. *Sustainability*, 11, 644. https://doi. org/10.3390/su11030644
- Pauly, D. (1995). Anecdotes and the shifting baseline syndrome of fisheries. *Trends in Ecology & Evolution*, 10, 430.
- Pawson, M. G., Glenn, H., & Padda, G. (2008). The definition of marine recreational fishing in Europe. *Marine Policy*, 32, 339–350. https:// doi.org/10.1016/j.marpol.2007.07.001
- Pikitch, E. K., Santora, C., Babcock, E. A., Bakun, A., Bonfil, R., Conover, D. O., Dayton, P., Doukakis, P., Fluharty, D., Heneman, B., & Houde,

E. D. (2004). Ecosystem-based fishery management. *Science*, *305*, 346–347. https://doi.org/10.1126/science.1098222

- Post, J. R., Sullivan, M., Cox, S., Lester, N. P., Walters, C. J., Parkinson, E. A., Paul, A. J., Jackson, L., & Shuter, B. J. (2002). Canada's recreational fisheries: The invisible collapse? *Fisheries*, 27, 6–17. https:// doi.org/10.1577/1548-8446(2002)027<0006:CRF>2.0.CO;2
- Potts, W. M., Downey-Breedt, N., Obregon, P., Hyder, K., Bealey, R., & Sauer, W. H. (2020). What constitutes effective governance of recreational fisheries?—A global review. *Fish and Fisheries*, 21, 91–103. https://doi.org/10.1111/faf.12417
- Radford, Z., Hyder, K., Zarauz, L., Mugerza, E., Ferter, K., Prellezo, R., Strehlow, H. V., Townhill, B., Lewin, W. C., & Weltersbach, M. S. (2018). The impact of marine recreational fishing on key fish stocks in European waters. *PLoS One*, 13, e0201666. https://doi. org/10.1371/journal.pone.0201666
- Sahoo, B., Jose, F., & Bhaskaran, P. K. (2019). Hydrodynamic response of Bahamas archipelago to storm surge and hurricane generated waves-A case study for Hurricane Joaquin. Ocean Engineering, 184, 227-238. https://doi.org/10.1016/j.oceaneng.2019.05.026
- Sainsbury, K. J., Punt, A. E., & Smith, A. D. (2000). Design of operational management strategies for achieving fishery ecosystem objectives. *ICES Journal of Marine Science*, 57, 731–741. https://doi. org/10.1006/jmsc.2000.0737
- Skov, C., Hyder, K., Gundelund, C., Ahvonen, A., Baudrier, J., Borch, T., DeCarvalho, S., Erzini, K., Ferter, K., Grati, F., & van derHammen, T. (2021). Expert opinion on using angler Smartphone apps to inform marine fisheries management: status, prospects, and needs. *ICES Journal of Marine Science*, 78, 967–978. https://doi.org/10.1093/ icesjms/fsaa243
- Sloan, S., Smith, A. D. M., Gardner, C., Crosthwaite, K., Triantafillos, L., Jeffries, B., & Kimber, N. (2014). National guidelines to develop fishery harvest strategies. Fisheries Research and Development Corporation.
- Smallwood, C., Pollock, K., Wise, B., Hall, N., & Gaughan, D. (2012). Expanding aerial-roving surveys to include counts of shore-based recreational fishers from remotely operated cameras: benefits, limitations, and cost effectiveness. North American Journal of Fisheries Management, 32, 1265–1276. https://doi.org/10.1080/02755 947.2012.728181
- Smith, A., Fulton, E., Hobday, A., Smith, D., & Shoulder, P. (2007). Scientific tools to support the practical implementation of ecosystem-based fisheries management. *ICES Journal of Marine Science*, 64, 633–639. https://doi.org/10.1093/icesjms/fsm041
- Steinback, S. R., Gentner, B., & Castle, J. (2004). The economic importance of marine angler expenditures in the United States. In NOAA Professional Paper NMFS, 2 (p. 169). NOAA.
- Stephenson, R. L., Benson, A. J., Brooks, K., Charles, A., Degnbol, P., Dichmont, C. M., Kraan, M., Pascoe, S., Paul, S. D., Rindorf, A., & Wiber, M. (2017). Practical steps toward integrating economic, social and institutional elements in fisheries policy and management. *ICES Journal of Marine Science*, 74, 1981–1989. https://doi. org/10.1093/icesjms/fsx057
- Stephenson, R. L., Paul, S., Wiber, M., Angel, E., Benson, A. J., Charles, A., Chouinard, O., Clemens, M., Edwards, D., Foley, P., & Jennings, L. (2018). Evaluating and implementing social-ecological systems: A comprehensive approach to sustainable fisheries. *Fish and Fisheries*, 19, 853–873. https://doi.org/10.1111/faf.12296
- Tate, A., Lo, J., Mueller, U., Hyndes, G. A., Ryan, K. L., & Taylor, S. M. (2020). Standardizing harvest rates of finfish caught by shorebased recreational fishers. *ICES Journal of Marine Science*, 77, 2207– 2215. https://doi.org/10.1093/icesjms/fsz228
- Venturelli, P. A., Hyder, K., & Skov, C. (2017). Angler apps as a source of recreational fisheries data: opportunities, challenges and proposed standards. *Fish and Fisheries*, 18, 578–595. https://doi.org/10.1111/ faf.12189

- Whitelaw, W. (2003). Recreational billfish catches and gamefishing facilities of Pacific Island nations in the Western and Central Pacific Ocean. Marine and Freshwater Research, 54, 463-471. https://doi. org/10.1071/MF01260
- World Bank. (2012). *Hidden Harvest: the Global Contribution of Capture Fisheries*. Report No. 66469-GLB. (p. 71). International Bank for Reconstruction and Development.

SUPPORTING INFORMATION

Additional supporting information can be found online in the Supporting Information section at the end of this article.

How to cite this article: Fowler, A. M., Dowling, N. A., Lyle, J. M., Alós, J., Anderson, L. E., Cooke, S. J., Danylchuk, A. J., Ferter, K., Folpp, H., Hutt, C., Hyder, K., Lew, D. K., Lowry, M. B., Lynch, T. P., Meadows, N., Mugerza, E., Nedreaas, K., Garrone-Neto, D., Ochwada-Doyle, F. A. ... Chick, R. C. (2023). Toward sustainable harvest strategies for marine fisheries that include recreational fishing. *Fish and Fisheries*, 00, 1–17. <u>https://doi.org/10.1111/faf.12781</u>